



«Государственная поддержка ITиндустрии. Опыт Израиля по созданию экосистемы инноваций»

Марк Канер Глава Торгово-Экономического представительства Министерство Экономики Израиля





- Israeli high-tech exits doubled to a record \$15 billion in 2014
- 70 companies
- By sectors:

IT & Telecom	43%
Semiconductors	39%
Life science	15%
Cleantech	3%

• January 2015 – 1.3 billion \$ of acquisitions and funding





More then 250 R&D centers of MNC























































































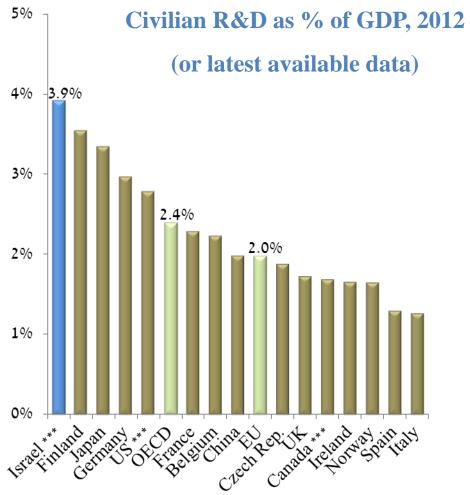












Infrastructure

4.3.05 Business expenditure on R&D (%)	- 1
4.3.02 Total expenditure on R&D (%)	I
4.5.01 Total public expenditure on education (%)	- 1
4.3.23 Innovative capacity (S)	I
4.3.18 Scientific research (S)	- 1
4.2.17 Public and private sector ventures (\$)	I
4.2.18 Development and application of technology (S)	- 1
4.3.22 Knowledge transfer (S)	I
4.2.14 Information technology skills (S)	- 1
4.2.23 Cyber security (S)	I





The role the government

- Building infrastructure for the ecosystem
 - Legislation
 - Tax policy
 - Supporting academia
 - Access to global markets
- Sharing the risk





The principles

Support the entire

spectrum of industrial

innovation

Don't fund without matching private funds

Don't pick winners

bottom-up/neutral approach

encourage R&D cooperation: Industry-academia and international

Solutions must have

economic viability

Infrastructure will need

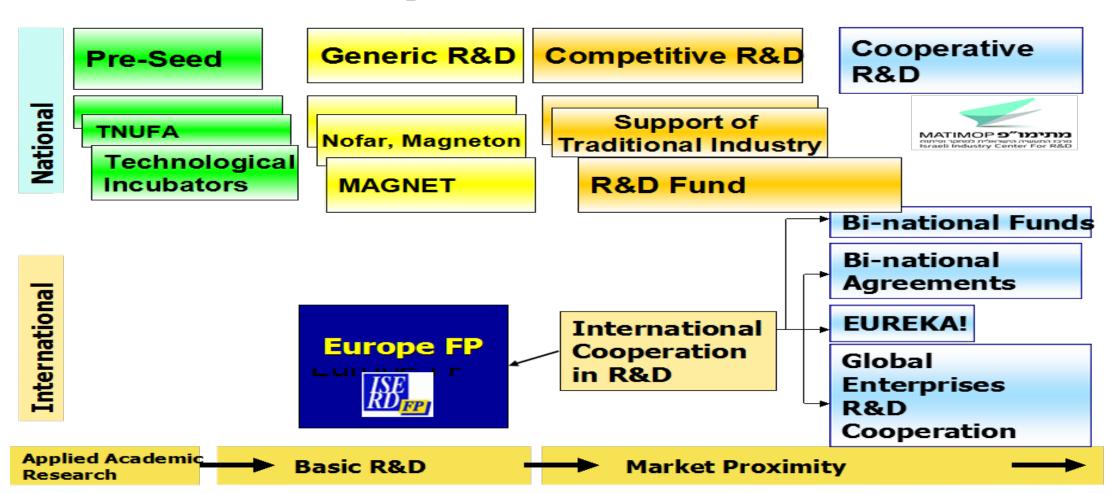
government support



MINISTRY OF ECONOMY



OCS Instruments Along The Value Chain







Access to global markets

- FTAs
- Network of 45 economic offices:
 - Promoting Israeli companies (Road shows, Innovation days, conferences, demo centers)
 - Promoting investments
 - Promoting cooperation



MINISTRY OF ECONOMY





Innovative, comparative industry

Let the market lead

Build ecosystem





THANK YOU





MINISTRY OF ECONOMY



Israel's Free Trade Agreements

1985



USA

2013



Colombia*

QIZ Agreements

1998



Jordan

2004



Egypt

1992



EFTA

1997



Turkey

1997



Canada

1999



Mexico

2000



European Union (Association Agreement)

2007



MERCOSUR

^{*} Yet to be ratified

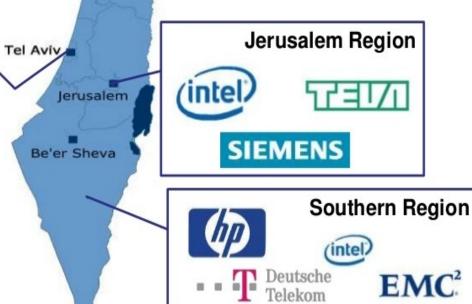










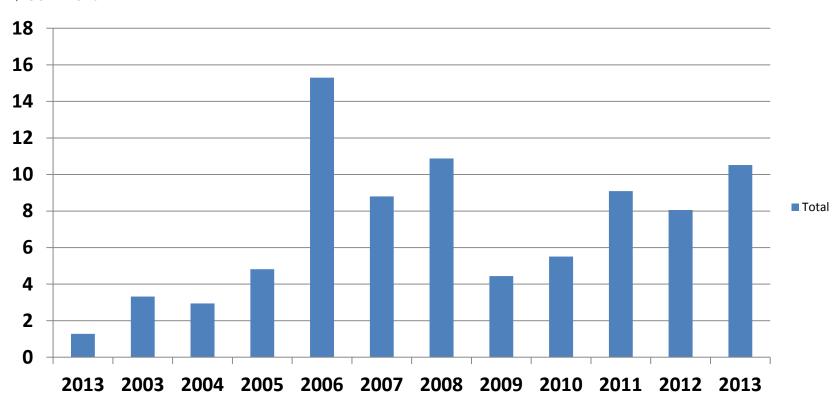






Foreign Direct Investments

\$ US Billions



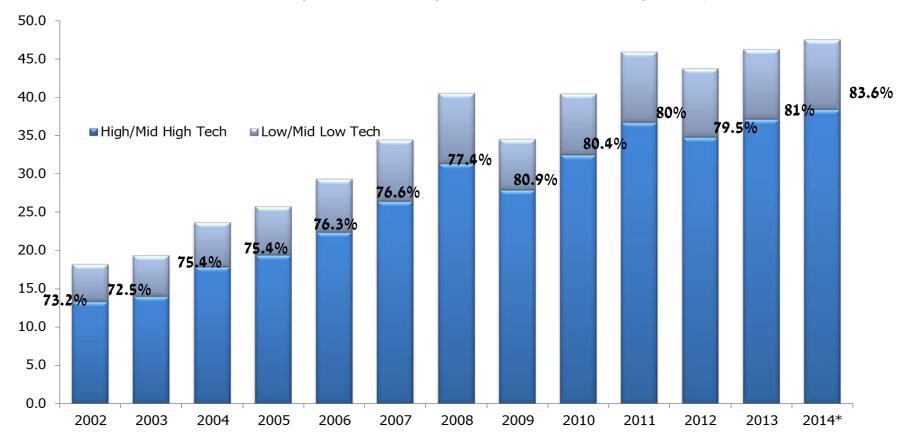
^{*} In 2006, a large acquisition by Teva Pharmaceutical Industries Ltd. was included in the data.





Industrial Export

Current U.S. \$ Billions, and the share of high tech and mid high tech sectors in the Israeli goods exports



^{*} January to June data seasonally adjusted and annualised





Economic Figures

Criteria	2012	